
MS54XX Miniature SMD Pressure Sensor





- 1, 7, 12, and 70 bar absolute pressure range
- Uncompensated
- Piezoresistive silicon micromachined sensor
- Miniature surface mount
- Ceramic or PCB carrier
- Low noise, high sensitivity, high linearity
- RoHS-compatible & Pb free

DESCRIPTION

The MS54XX SMD pressure sensor series is designed for pressure sensor systems with highest demands on resolution and accuracy. The device consists of a silicon micromachined pressure sensor die mounted on a 6.2 x 6.4 mm ceramic carrier or a 6.1 x 6.3 mm PCB protected by a metal or plastic cap. The MS54XX can be delivered in a high sensitivity version giving a maximal output voltage or in a high linearity version. Both versions provide an output voltage directly proportional to the applied pressure.

Carrier	Full	High Sensitivity Versions			High Linearity Versions		
Ourrier	scale pressure	Product code	Full scale span	Linearity	Product code	Full scale span	Linearity
	1 bar	MS5401-AM	240 mV	±0.20 % FS	MS5401-BM	150 mV	±0.05 % FS
Ceramic	7 bar	MS5407-AM	392 mV	±0.20 % FS			
	12 bar				MS5412-BM	150 mV	±0.05 % FS
	70 bar	MS5470-AM	310 mV	±0.25 % FS			
PCB	1 bar	MS5401-APF	240 mV	±0.20 % FS	MS5401-BPF	150 mV	±0.05 % FS

FEATURES

- Low cost SMD package
- Small size
- High reliability, low drift
- -40 ℃ to +125 ℃ operation range
- Gel protection against humidity and water

APPLICATIONS

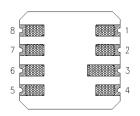
- Brake systems
- High resolution altimeters, variometers
- Barometers
- Engine management
- Waterproof watches and diving computers
- Tire pressure monitoring systems (TPMS)

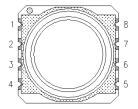
May 9, 2010



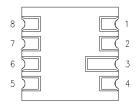
PIN CONFIGURATION

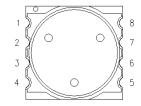
VERSION WITH CERAMIC CARRIER AND METAL CAP

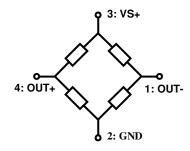




VERSION WITH PCB CARRIER AND PLASTIC CAP







PIN DESCRIPTION

Pin Name	Pin No	Function	
OUT-	1	Negative output voltage of Wheatstone bridge	
GND	2	Ground	
VS+	3	Supply voltage of Wheatstone bridge	
OUT+	4	Positive output voltage of Wheatstone bridge	

ABSOLUTE MAXIMUM RATINGS

Parameter	Symbol	Conditions	Min	Max	Unit
Supply voltage	VS+	Ta = 25 ℃	-	20	V
Storage temperature	Ts		-40	+125	℃
Overpressure MS5401-AM			-	5	
MS5401-APF			-	5	
MS5401-BPF			-	5	
MS5401-BM (1)	Р	Ta = 25 ℃	-	10	bar
MS5407-AM (2)			-	21	
MS5412-BM			-	30	
MS5470-AM			-	180	

NOTES

- 1) The MS5401-BM is qualified referring to ISO Standard 2281 and can withstand an absolute pressure of 11 bar in salt water or 100 m water respectively.
- 2) The MS5407-AM is qualified referring to ISO Standard 2281 and can withstand an absolute pressure of 21 bar in salt water or 200 m water specifically.



ELECTRICAL CHARACTERISTICS

HIGH SENSITIVITY VERSIONS

(Vs+ = 5 V; Ta = 25 °C)

	Parameter	Min	Тур	Max	Unit	Notes
	Operating pressure range	0	-	1	bar	
MS5401-AM	Full-scale span (FS)	190	240	290	mV	
MS5401-APF	Sensitivity	190	240	290	mV/bar	
	Linearity	-	±0.15	±0.40	% FS	1, 6
	Operating pressure range	0	-	7	bar	
MS5407-AM	Full-scale span (FS)	322	392	462	mV	
IVISS407-AIVI	Sensitivity	46	56	66	mV/bar	
	Linearity		±0.15	±040	% FS	1, 6
	Operating pressure range	0	-	70	bar	
MS5470-AM	Full-scale span (FS)	250	310	370	mV	
IVISS470-AIVI	Sensitivity	3.6	4.4	5.3	mV/bar	
	Linearity		±0.25	±0.50	% FS	1, 6
	Operating temperature range	-40	-	125	℃	
	Zero pressure offset	-40	0	40	mV	
	Pressure hysteresis	-	-	±0.20	% FS	2, 6
	Temperature hysteresis	-	0.3	0.8	% FS	3, 6
All Ranges	Repeatability	-	-	±0.20	% FS	4, 6
	Bridge resistance	3.0	3.4	3.8	kΩ	
	Temperature coefficient of resistance	+2'400	2'900	+3'300	ppm/℃	5, 6
	Temperature coefficient of span	-1'500	-1'900	-2'300	ppm/℃	5, 6
	Temperature coefficient of offset	-80	-	+80	μV/℃	5, 6

NOTES

- 1) Deviation at one half full-scale pressure from the least squares best line fit over pressure range.
- 2) Maximum difference of output voltage after 1 pressure cycle at any pressure within the operating pressure range.
- 3) Maximum difference in offset after one thermal cycle from -40 ℃ to +125 ℃.
- 4) Same as 2) after 10 pressure cycles.
- 5) Slope of the end-point straight line from 25 °C to 60 °C.
- 6) Not 100% tested.



ELECTRICAL CHARACTERISTICS (CONT.)

HIGH LINEARITY VERSIONS

(Vs+ = 5 V; Ta = 25 °C)

	Parameter	Min	Тур	Max	Unit	Notes
l	Operating pressure range	0	-	1	bar	8
MS5401-BM	Full-scale span (FS)	120	150	180	mV	
MS5401-BPF	Sensitivity	120	150	180	mV/bar	
	Linearity	-	±0.05	±0.20	% FS	1, 6
	Operating pressure range	0	-	12	bar	8
MS5412-BM	Full-scale span (FS)	120	150	180	mV	
WI35412-DIVI	Sensitivity	10	12.5	15	mV/bar	
	Linearity		±0.05	±0.15	% FS	1, 6
	Operating temperature range	-40	-	125	℃	
	Zero pressure offset	-40	0	40	mV	
	Pressure hysteresis	-	-	±0.20	% FS	2, 6
	Temperature hysteresis	-	0.3	0.8	% FS	3, 6
All Ranges	Repeatability	-	-	±0.20	% FS	4, 6, 7
	Bridge resistance	3.0	3.4	3.8	kΩ	
	Temperature coefficient of resistance	+2'400	2'900	+3'300	ppm/℃	5, 6
	Temperature coefficient of span	-1'500	-1'900	-2'300	ppm/℃	5, 6
	Temperature coefficient of offset	-80	-	+80	μV/℃	5, 6

NOTES

- 1) Deviation at one half full-scale pressure from the least squares best line fit over pressure range.
- 2) Maximum difference of output voltage after 1 pressure cycle at any pressure within the operating pressure range.
- 3) Maximum difference in offset after one thermal cycle from -40 ℃ to +125 ℃.
- 4) Same as 2) after 10 pressure cycles.
- 5) Slope of the end-point straight line from 25 °C to 60 °C.
- 6) Not 100% tested.
- 7) MS5412-BM: Max. 0.3% FS
- 8) This sensor family is optimized for the linearity; it is suitable for applications with higher pressure where the linearity requirement is less critical.



APPLICATION INFORMATION

GENERAL

The MS54XX is a miniaturized absolute pressure sensor series which has been designed as a surface mount device (SMD). Its main advantages are the high performance of the semiconductor sensor and a design which makes it suitable for applications requiring small dimensions and cost efficiency.

The sensor element of the MS54XX consists of a micromachined silicon membrane with Pyrex glass wafer-bonded under vacuum to the back side for reference pressure. Implanted resistors make use of the piezo-resistive effect to sense pressure applied to the membrane. The sensor is mounted using a special process allowing best offset stability making the device suitable for direct PCB assembly.

Typical applications for this miniaturized pressure sensor MS54XX are altitude measurements and the measurement of atmospheric reference pressure in medical and industrial equipment as well as in automotive and household applications, consumer electronics and pneumatics.

Full Scale Pressure	High Sensitivity Versions (MS54XX-AXX)	High Linearity Versions (MS54XX-BXX)
1 bar	Variometer, Altimeter, Barometer	High End Altimeter, Medical Instrumentation
7 bar	Divers Watch, Tire Pressure, Electronic Scale	High End Electronic Scale
12 bar		Pneumatic Brake, Diving Computer
70 bar	Engine Control, Diving Computer	

HUMIDITY, WATER PROTECTION

MS54XX-XM WITH METAL CAP

The MS54XX-AM / - BMXXBA has an anticorrosive and antimagnetic metallic protection cap filled with silicone gel for enhanced protection against humidity. The properties of this gel ensure function of the sensor even when in direct water contact. This feature can be useful for waterproof watches or other applications, where direct water contact cannot be avoided. Nevertheless the user should avoid drying of hard materials like for example salt particles on the silicone gel surface. In this case it is advisable to rinse with clean water afterwards. Special care has to be taken not to mechanically damage the gel. Damaged gel may lead to air entrapment and consequently to unstable sensor signal, especially if the damage is close to the sensor surface.

The metal cap is fabricated of special anticorrosive alloy in order to avoid any galvanic effects within the end product. The MS5401-BM is qualified referring to the ISO Standard 2281 and can withstand a pressure of 11 bar in salt water. The concentration of the sea water used for the qualification is 41 g of sea salt per 1 litre of DI water. The MS5407-BM satisfies salt-water testing with a pressure capability of 21 bar.

For underwater operations as specified in ISO Standard 2281 it is important to seal the sensor with a rubber Oring around the metal cap. Any salt water reaching the contact side (ceramic and pads) of the sensor could lead to permanent damage. Especially for "water-resistant 100 m" watches and for diving computers, it is recommended to provide a stable mechanical pusher from the backside of the sensor; otherwise the overpressure may push the sensor backwards and even deform the electronic board on which the sensor is mounted.

MS54XX-XPX WITH PLASTIC CAP

The sensor die of the MS54XX-XPX is protected by a drop of silicone gel. The properties of this gel ensure function of the sensor even in a humid environment.





LIGHT SENSITIVITY

The MS54XX is sensitive to sunlight (visible and near-infrared spectrum). This is due to the strong photo effect of silicon. As the effect is reversible there will be no damage, but the user has to take care that in the final product the sensor cannot be exposed to direct light during operation as it effects the measurement. This can be achieved for instance by placing mechanical parts with holes in such that light cannot pass.

CONNECTION TO PCB

The package outline of the module enables the use of a flexible PCB to connect it. This can be important for applications in watches and other special devices, and will also reduce mechanical stress on the device. For applications subjected to mechanical shock, it is recommended to enhance the mechanical reliability of the solder junctions by covering the rim or the corners of MS54XX ceramic substrate with glue or globtop-like material.

SOLDERING

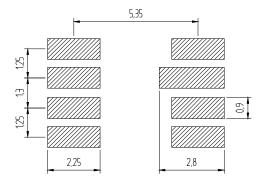
Please refer to the application note AN808 for all soldering issues.

CLEANING

The MS54XX has been manufactured under clean-room conditions. Each device is inspected for homogeneity and cleanness of the silicone gel. It is therefore recommended to assemble the sensor under class 10 000 or better conditions. Should this not be possible, it is recommended to protect the sensor opening during assembly from entering particles and dust. To avoid cleaning of the PCB, solder paste of type "no-clean" must be used. **Cleaning might damage the sensor.**

RECOMMENDED PAD LAYOUT

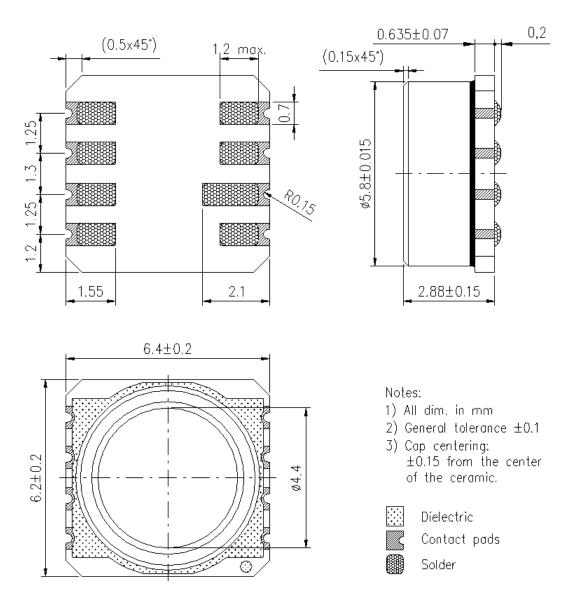
Recommended pad layout for soldering of the MS54XX on a printed circuit board





PACKAGE OUTLINES

VERSIONS WITH CERAMIC CARRIER AND METAL CAP

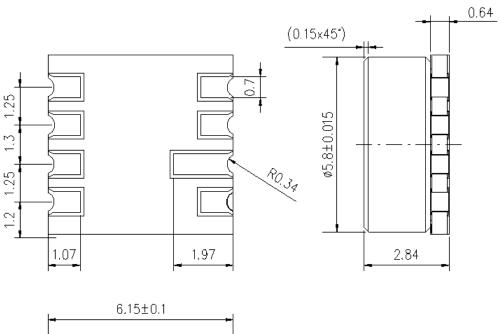


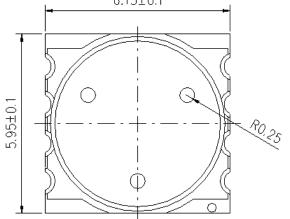
Device package outlines of **MS54XX-AM and MS54XX-BM** (M = anticorrosive and antimagnetic stainless steel cap)



PACKAGE OUTLINES (CONT.)

VERSIONS WITH PCB CARRIER AND PLASTIC CAP





Notes:

- 1) All dim, in mm
- 2) General tolerance ±0.1
- 3) Cap centering: ±0.15 from the center of the ceramic.

May 9, 2010

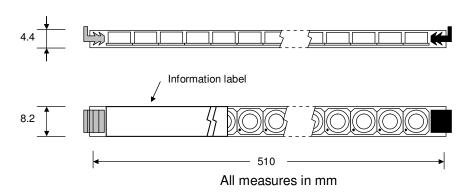
Device package outlines of MS54XX-APF and MS54XX-BPF



PACKING

The MS54XX is packed in 51 cm (20-inch) antistatic plastic tubes with rubber end-plugs of different colors: one green and one black. The dot on the carrier next to Pin 1 is facing the green end-plug. Each tube contains 80 sensors. The tubes are marked "ANTISTATIC" and have an information label. See the drawings below for more details.

PACKING TUBE OUTLINES



ORDERING INFORMATION

Product code	Product	Art. No	Package
MS5401-AM	Miniature pressure sensor 1 bar, High sensitivity	325401001	Ceramic carrier
MS5401-APF	Miniature pressure sensor 1 bar, High sensitivity	325401004	PCB Carrier
MS5401-BM	Pressure sensor 1 bar, High linearity	325401000	Ceramic carrier
MS5401-BPF	Pressure sensor 1 bar, High linearity	325401005	PCB Carrier
MS5407-AM	Miniature pressure sensor 7 bar, High sensitivity	325407000	Ceramic carrier
MS5412-BM	Pressure sensor 12 bar, High linearity	325412000	Ceramic carrier
MS5470-AM	Miniature pressure sensor 70 bar, High sensitivity	325470000	Ceramic carrier

AXX = high sensitivity

BXX = high linearity

XMX = anticorrosive and antimagnetic metallic cap

XPX = plastic cap

XXF = PCB carrier

MS54XX Miniature SMD Pressure Sensor



FACTORY CONTACTS

NORTH AMERICA EUROPE

Measurement Specialties, Inc. 1000 Lucas Way Hampton, VA 23666

Tel: +1 800 555 1551 Fax: +1 757 766 4297 e-mail: sales@meas-spec.com Website: www.meas-spec.com MEAS Switzerland SA Ch. Chapons-des-Prés 11 CH-2022 Bevaix

Tel: +41 32 847 9550 Fax: + 41 32 847 9569 e-mail: sales.ch@meas-spec.com Website: www.meas-spec.com 北京赛斯维测控技术有限公司 北京市朝阳区望京西路48号 金隅国际C座1002

ASIA

电话: +86 010 8477 5646 传真: +86 010 5894 9029 邮箱: <u>sales@sensorway.cn</u> http://www.sensorway.cn

The information in this sheet has been carefully reviewed and is believed to be accurate; however, no responsibility is assumed for inaccuracies. Furthermore, this information does not convey to the purchaser of such devices any license under the patent rights to the manufacturer. Measurement Specialties, Inc. reserves the right to make changes without further notice to any product herein. Measurement Specialties, Inc. makes no warranty, representation or guarantee regarding the suitability of its product for any particular purpose, nor does Measurement Specialties, Inc. assume any liability arising out of the application or use of any product or circuit and specifically disclaims any and all liability, including without limitation consequential or incidental damages. Typical parameters can and do vary in different applications. All operating parameters must be validated for each customer application by customer's technical experts. Measurement Specialties, Inc. does not convey any license under its patent rights nor the rights of others.