



- Absolute, sealed and gauge ranges
   1 to 350 bars [15 psi to 5 000 psi]
- Stainless steel or titanium
- High level output in option
- For static and dynamic applications
- Linearity up to ±0.25% F.S.

### **DESCRIPTION**

The XPM10 is a miniature transducer designed to measure static and dynamic pressure under a wide variety of conditions, including hostile environments. It is made of stainless steel or titanium and is available in standard ranges from 0-1 to 350 bars [15 up to 5000 psi].

The XPM10 incorporates Measurement Specialties' cutting edge SanShiftTM technology, which virtually eliminates zero shifts caused by installation torque.

The XPM10's sensing element is a fully temperature compensated Wheatstone bridge made with high stability micro-machined silicon strain gauges which optimize performance, especially at low ranges and frequencies. An on-board A1 or A2 amplifier for high level output is optionally available for all ranges, and an electrical connector interface is available for the standard low level output version.

With many years of experience as a designer and manufacturer of sensors, Measurement Specialties, Inc. has the expertise to customize and/or design sensors for specific uses and testing environments. To meet your needs we also offer complete turnkey systems. Our conditioning electronics can power the sensor, amplify the electronic signal, and display the data digitally. A turnkey measurement system arrives with matched components, formatted, calibrated and ready for your immediate use.

### **FEATURES**

- Flush Diaphragm
- Low Installation Torque Sensitivity
- M10x1 thread
- High Level Tension Output Available
- For Static and Dynamic Applications

### **APPLICATIONS**

- Hydraulic regulation process
- Explosion test benches
- Onboard equipment monitoring
- Breaking system pressure
- · Laboratory and research

### STANDARD RANGES

Range in bar	0-1	0-2	0-5	0-10	0-20	0-35	0-50	0-100	0-200	0-350
Range in psi	0-15	0-30	0-75	0-150	0-300	0-500	0-750	0-1500	0-3000	0-5000



### **CHARACTERISTICS**

Ambient Temperature: 20±1°C (unless otherwise specified)

Parameters					
Operating Temperature Range (OTR)	-40 to 120 ° C [-40 to 248 ° F]				
Compensated Temperature Range (CTR)	0 to 60 ° C [32 to 140 ° F]				
Zero Shift in CTR	<2% F.S. /60 ° C [/108 ° F] - <7% for 2bar [30psi] model				
Sensitivity Shift in CTR	<2% of reading /60 ° C [/108 ° F]				
Range (F.S.)	See standard ranges table				
Tightening Torque					
Nominal	5 N.m [44 Lbf.in] for ≤5 bar [75 psi] models,				
(Zero and sensitivity shift <1%)	10 N.m [88 Lbf.in] for other ranges				
Maximal	10 N.m [88 Lbf.in] for ≤5 bar [75 psi] models,				
	15 N.m [132 Lbf.in] for other ranges				
Over-Range					
Without Damage	2x F.S.				
Without Destruction	5x F.S.				
Accuracy					
Linearity	±0.25% F.S. for ≥ 1bar [15psi] model				
	±0.35% F.S. for 1bar [15psi] model				
Hysteresis	±0.25% F.S.				
Repeatability	±0.2%F.S.				

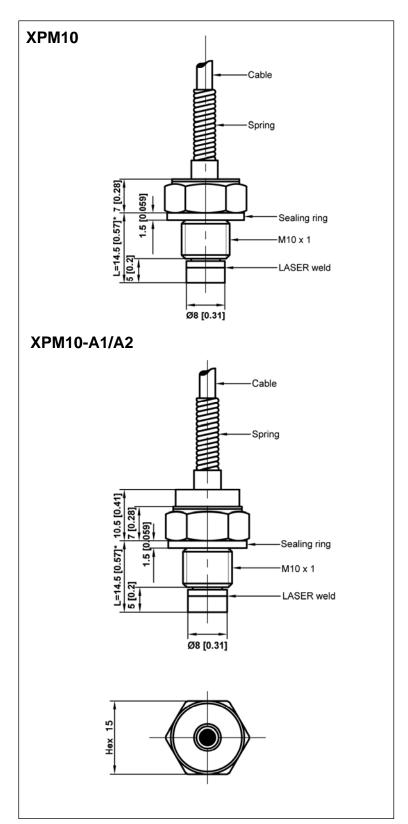
#### **Electrical Characteristics**

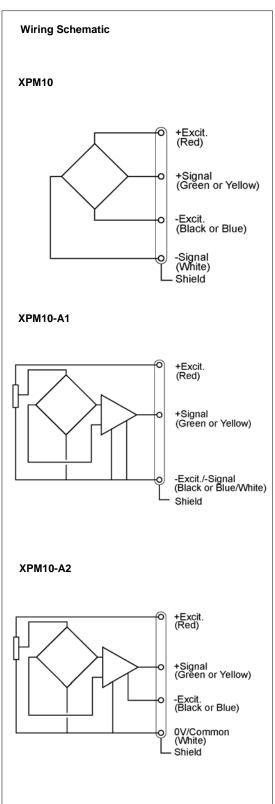
Model	XPM10	XPM10-A1	XPM10-A2
Power Supply	10 Vdc	10 to 30 Vdc	±15 Vcc (±12 to ±18 Vdc)
F.S. Output (2bar model)	50 mV	4 V ±5% F.S.	5 V ±5% F.S.
F.S. Output (>2bar model)	100 mV	4 V ±5% F.S.	5 V ±5% F.S.
Zero Offset	<±10 mV	0.5 V ±5% F.S.	0 V ±5% F.S.
Input Impedance/Consumption	500 to 1500 Ω	<25 mA	<25 mA
Output Impedance	500 to 800 Ω	<10 Ω	<10 Ω
Insulation under 50Vdc	≥100 MΩ	≥100 MΩ	≥100 MΩ

- 1. Electrical Termination: Shielded Ø3 mm Silastene cable with 4 Teflon wires (AWG30), standard length 2.0 m [6.6 ft] with strain relief spring
  2. Material: Body and flush diaphragm in stainless steel or titanium; laser welded
- 3. Protection Index: IP50
- 4. Resonance Frequency: 20-200kHz depending on range
- 5. Self-centered, sealing ring



## **DIMENSION & WIRING SCHEMATIC** (IN METER AND IMPERIAL)







#### **OPTIONS**

A: Absolute

G: Gauge

S: Sealed Gauge

A1: Unipolar Tension

A2: Bipolar Tension

**HA**: High Accuracy (CN L&H)  $\leq \pm 0.25\%$  F.S. ( $\leq \pm 0.35\%$  F.S. for 1 bar [15psi] model)

SI: Sensitivity shift in CTR ≤1% of reading / 60 ° C [/108 ° F] (except 1 and 2 bar [15, 30 psi] models)

ZI: Zero shift in CTR ≤1.5% F.S. / 60 ° C [/108°F] (except 1 and 5 bar [15, 30 psi] models)

ET1: CTR -20 to 100 °C [-4 to 212 °F]

ET3: CTR-40 to 150 °C [-40 to 302 °F] OTR=CTR (not available with A1 and A2 options)

SC: Connector output, prewired, cable length 2 m [6.6 ft]

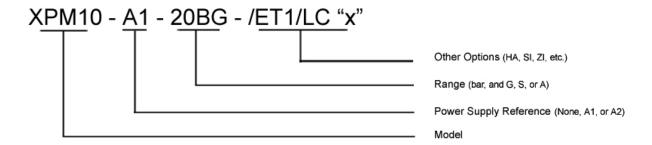
TT: Titanium version

P5: IP65 protection

P7: IP67 protection

LC"X": Additional Cable length in meter ("X" = custom value)

#### ORDERING INFORMATION



### **NORTH AMERICA**

### **EUROPE**

### **ASIA**

Measurement Specialties Inc. 1000 Lucas Way Hampton, VA 23666 USA

Tel: 1-757-766-1500 Fax: 1-757-766-4297 pvg.cs.amer@meas-spec.com Measurement Specialties (Europe), Ltd. 26 Rue des Dames 78340 Les Clayes-sous-Bois, France

Tel: +33 (0) 130 79 33 00 Fax: +33 (0) 134 81 03 59 pfg.cs.emea@meas-spec.com 北京赛斯维测控技术有限公司 北京市朝阳区望京西路48号 金隅国际C1002

电话: +86 010 8477 5646 传真: +86 010 5894 9029 邮箱: <u>sales@sensorway.cn</u> http://www.sensorway.cn

The information in this sheet has been carefully reviewed and is believed to be accurate; however, no responsibility is assumed for inaccuracies. Furthermore, this information does not convey to the purchaser of such devices any license under the patent rights to the manufacturer. Measurement Specialties, Inc. reserves the right to make changes without further notice to any product herein. Measurement Specialties, Inc. makes no warranty, representation or guarantee regarding the suitability of its product for any particular purpose, nor does Measurement Specialties, Inc. assume any liability arising out of the application or use of any product or circuit and specifically disclaims any and all liability, including without limitation consequential or incidental damages. Typical parameters can and do vary in different applications. All operating parameters must be validated for each customer application by customer's technical experts. Measurement Specialties, Inc. does not convey any license under its patent rights nor the rights of others.